

This article appeared in a journal published by Elsevier. The attached copy is furnished to the author for internal non-commercial research and education use, including for instruction at the authors institution and sharing with colleagues.

Other uses, including reproduction and distribution, or selling or licensing copies, or posting to personal, institutional or third party websites are prohibited.

In most cases authors are permitted to post their version of the article (e.g. in Word or Tex form) to their personal website or institutional repository. Authors requiring further information regarding Elsevier's archiving and manuscript policies are encouraged to visit:

<http://www.elsevier.com/authorsrights>



ScienceDirect

Journals & Books



Create account

Sign in

Procedia Manufacturing

Open access[Latest issue](#)[Special issues](#)[All issues](#)[Submit your article ↗](#)[Search in this journal](#)

Journal info

[Aims and scope](#)[Editorial board](#)

Editor-in-Chief

Professor A. Shih

University of Michigan, Ann Arbor, Michigan, USA

Editorial Board

Dr. J. Cao

Northwestern University, Evanston, Illinois, USA

Professor S.J. Hu

University of Michigan, Ann Arbor, Michigan, USA

Professor S. Kara

UNSW Australia, Sydney, New South Wales, Australia

Prof. Dr.-Ing. G. Lanza

Karlsruhe Institute of Technology (KIT), Karlsruhe, Germany

Dr. J. Ni

University of Michigan, Ann Arbor, Michigan, USA

Professor R. Shivpuri

The Ohio State University, Columbus, Ohio, USA

ISSN: 2351-9789

Copyright © 2019 Elsevier B.V. All rights reserved

ELSEVIER

[About ScienceDirect](#) [Remote access](#) [Shopping cart](#) [Advertise](#) [Contact and support](#) [Terms and conditions](#)
[Privacy policy](#)

We use cookies to help provide and enhance our service and tailor content and ads. By continuing you agree to the [use of cookies](#).

Copyright © 2019 Elsevier B.V. or its licensors or contributors. ScienceDirect® is a registered trademark of Elsevier B.V.

 RELX™



Procedia Manufacturing

Open access

[Latest issue](#)

[Special issues](#)

[All issues](#)

[Submit your article ↗](#)

[Search in this journal](#)

Industrial Engineering and Service Science 2015, IESS 2015

Edited by Nyoman Pujawan, Udisubakti Ciptomulyono, Imam Baihaqi, Budi Santosa

Volume 4,

Pages 1-576 (2015)

[Download full issue](#)

[< Previous vol/issue](#)

[Next vol/issue >](#)

Receive an update when the latest issues in this journal are published

[Set up journal alerts](#)

[Research article](#) [Open access](#)

[Preface](#)

Budi santosa

Page 1

[Download PDF](#)

Research article *Open access*

Healthcare and Disaster Supply Chain: Literature Review and Future Research

Irwan Syahrir, Suparno, Iwan Vanany

Pages 2-9

[Download PDF](#) Article preview 

Research article *Open access*

A Study on the Leadership Behaviour, Safety Leadership and Safety Performance in the Construction Industry in South Africa

Natalie C. Sweepers, Charles Mbohwa

Pages 10-16

[Download PDF](#) Article preview 

Research article *Open access*

The Effect of Pop Musical Tempo During Post Treadmill Exercise Recovery Time

Herry Christian Palit, Debora Anne Yang Aysia

Pages 17-22

[Download PDF](#) Article preview 

Research article *Open access*

Modified Failure Mode and Effect Analysis (FMEA) Model for Accessing the Risk of Maintenance Waste

Agung Sutrisno, Indra Gunawan, Stenly Tangkuman

Pages 23-29


[Download PDF](#) Article preview 

Research article *Open access*

Economic Lot Scheduling Problem with two Imperfect Key Modules

Filemon Yoga Adhisatya, The Jin Ai, Dah-Chuan Gong

Pages 30-37

 [Download PDF](#) [Article preview](#) 

Research article *Open access*

The Relationship between Lean and Sustainable Manufacturing on Performance: Literature Review

Sri Hartini, Udisubakti Ciptomulyono

Pages 38-45

 [Download PDF](#) [Article preview](#) 

Research article *Open access*

The Scheme of Product Development Process as a Trigger to Product Success: A Theoretical Framework

Yosephine Suharyanti, Subagyo, Nur Aini Masruroh, Indra Bastian

Pages 46-53


 [Download PDF](#) [Article preview](#) 

Research article *Open access*

Lesson Learnt from Top-down Selection of Medium Enterprises for Green Industry Pilot Project in Surabaya

Maria Anityasari, Aulia Nadia Rachmat

Pages 54-61


 [Download PDF](#) [Article preview](#) 

Research article *Open access*

Simulated Annealing to Solve Single Stage Capacitated Warehouse Location Problem

Budi Santosa, I. Gusti Ngurah Agung Kresna

Pages 62-70


 [Download PDF](#) [Article preview](#) 

Research article *Open access*

Value Co-creation Map in Collaborative Transportation

Liane Okdinawati, Togar M. Simatupang, Yos Sunitiyoso

Pages 71-78

 [Download PDF](#) [Article preview](#) 

Research article *Open access*

A Literature Review of Subsea Asset Integrity Framework for Project Execution Phase

Jeyanthi Ramasamy, Sha'ri M. Yusof

Pages 79-88

 [Download PDF](#) Article preview 

Research article *Open access*

Manual Handling Problem Identification in Mining Industry: An Ergonomic Perspective

Eko Nurmianto, Udisubakti Ciptomulyono, Suparno, Sudiyono Kromodihardjo

Pages 89-97

 [Download PDF](#) Article preview 

Research article *Open access*

Neural Network Method for Instrumentation and Control Cost Estimation of the EPC Companies Bidding Proposal

Gilang Almaghribi Sarkara Putra, Rendra Agus Triyono

Pages 98-106



 [Download PDF](#) Article preview 

Research article *Open access*

Development of Sustainable Tuna Processing Industry using System Dynamics Simulation

Erika Fatma

Pages 107-114



 [Download PDF](#) Article preview 

Research article *Open access*

A System Analysis and Design for Packaging Design of Powder Shaped Fresheners Based on *Kansei* Engineering

Taufik Djatna, Wenny Dwi Kurniati

Pages 115-123

 [Download PDF](#) Article preview 

Research article *Open access*

Yard Cranes Coordination Schemes for Automated Container Terminals: An Agent-based Approach

Ardian Rizaldi, Meditya Wasesa, M. Noviar Rahman

Pages 124-132

 [Download PDF](#) Article preview 

Research article *Open access*

Analysis of Working Posture on Muscular Skeleton Disorders of Operator in Stamp Scraping in 'Batik cap' Industry

Wiyono Sutari, Yusuf Nugroho Doyo Yekti, Murni Dwi Astuti, Yuvie Mutiara sari

Pages 133-138

 [Download PDF](#) Article preview 

Research article *Open access*

Relocating a Multiple-tenants Logistics Center: Lesson Learned from an Air Cargo Terminal Relocation Project

Meditya Wasesa, M. Noviar Rahman, Ardian Rizaldi, Mashuri

Pages 139-145

 [Download PDF](#) Article preview 

Research article *Open access*

A Framework for Service-based Supply Chain

Layung Anindya Prasetyanti, Togar M. Simatupang

Pages 146-154


 [Download PDF](#) Article preview 

Research article *Open access*

An Analysis and Design of Responsive Supply Chain for Pineapple Multi Products SME Based on Digital Business Ecosystem (DBE)

Taufik Djatna, Rohmah Luthfiyanti

Pages 155-162


 [Download PDF](#) Article preview 

Research article *Open access*

A Fuzzy Associative Memory Modeling for Production Equipment Status Assessment

Taufik Djatna, Muhammad Raja Ihsan

Pages 163-167

 [Download PDF](#) Article preview 

Research article *Open access*

A Model Reflecting the Impact of Product Substitution in Dual- channel Supply Chain Inventory Policy

Erwin Widodo

Pages 168-175

 [Download PDF](#) Article preview 

Research article *Open access*

Balinese Aromatherapy Product Development Based on Kansei Engineering and Customer Personality Type

Taufik Djatna, Luh Putu Wrasati, Ida Bagus Dharma Yoga Santosa

Pages 176-183

 [Download PDF](#) Article preview 

Research article *Open access*

An Integrated Production System Model for Multi Supplier Single Buyer with Non-conforming Item and Product Warranty

Slamet Setio Wigati, The Jin Ai

Pages 184-191

 [Download PDF](#) Article preview 

Research article *Open access*

Enabler to Successful Implementation of Lean Supply Chain in a Book Publisher

Yoshua Hartono, Ririn Diar Astanti, The Jin Ai

Pages 192-199

 [Download PDF](#) Article preview 

Research article *Open access*

Concurrent Engineering Implementation Assessment: A Case Study in an Indonesian Manufacturing Company

Putu Dana Karningsih, Dewanti Anggrahini, Muhammad Imam Syafi'i

Pages 200-207

[Download PDF](#) [Article preview](#) ✓

Research article [Open access](#)

Optimal Strategy for Multi-product Inventory System with Supplier Selection by Using Model Predictive Control

Sutrisno, Purnawan Adi Wicaksono

Pages 208-215

[Download PDF](#) [Article preview](#) ✓

Research article [Open access](#)

Knowledge Management System Implementation Readiness Measurement in PDII LIPI Based on People and Organizational Structure Factors

Samhuri Ikbil Pradana, Amelia Kurniawati, Nia Ambarsari

Pages 216-223

[Download PDF](#) [Article preview](#) ✓

Research article [Open access](#)

Innovative Costing System Framework in Industrial Product-service System Environment

Americo Azevedo, Mar'atus Sholiha

Pages 224-230

[Download PDF](#) [Article preview](#) ✓

Research article [Open access](#)

Hazard & Operability Study and Determining Safety Integrity Level on Sulfur Furnace Unit: A Case Study in Fertilizer Industry

Ronny Dwi Noriyati, Wisnu Rozaaq, Ali Musyafa, Adi Soepriyanto

Pages 231-236



[Download PDF](#) [Article preview](#) ✓

Research article *Open access*

Selection of Business Funding Proposals Using Analytic Network Process: A Case Study at a Venture Capital Company

Stefanus Eko Wiratno, Effi Latiffianti, Kevin Karmadi Wirawan

Pages 237-243

 [Download PDF](#) Article preview 

Research article *Open access*

Quality Inspection and Maintenance: The Framework of Interaction

Nani Kurniati, Ruey-Huei Yeh, Jong-Jang Lin

Pages 244-251


 [Download PDF](#) Article preview 

Research article *Open access*

Managing Quality Risk in a Frozen Shrimp Supply Chain: A Case Study

Dewanti Anggrahini, Putu Dana Karningsih, Martian Sulistiyono

Pages 252-260



 [Download PDF](#) Article preview 

Research article *Open access*

Market Response as a Function of Design, Competition, and Socio-political Condition: An Empirical Model

Yosephine Suharyanti, Alva Edy Tontowi

Pages 261-269

 [Download PDF](#) Article preview 

Research article *Open access*

Risk Analysis of Poultry Feed Production Using Fuzzy FMEA

Naning Aranti Wessiani, Satria Oktaufanus Sarwoko

Pages 270-281

 [Download PDF](#) Article preview 

Research article *Open access*

Development of Integrated Model for Managing Risk in Lean Manufacturing Implementation: A Case Study in an Indonesian Manufacturing Company

Wiwin Widiasih, Putu Dana Karningsih, Udisubakti Ciptomulyono

Pages 282-290

[Download PDF](#) [Article preview](#) ✓

Research article *Open access*

A Structural Literature Review on Models and Methods Analysis of Green Supply Chain Management

Joko Sulistio, Tri Astuti Rini

Pages 291-299

[Download PDF](#) [Article preview](#) ✓

Research article *Open access*

Dynamic Pricing in Electricity: Research Potential in Indonesia

Wahyuda, Budi Santosa

Pages 300-306

[Download PDF](#) [Article preview](#) ✓

Research article *Open access*

An Assessment of the Effectiveness of Equipment Maintenance Practices in Public Hospitals

Bupe. G. Mwanza, Charles Mbohwa

Pages 307-314

[Download PDF](#) [Article preview](#) ✓

Research article *Open access*

Multi-stakeholder co-creation Analysis in Smart city Management: An Experience from Bandung, Indonesia

Lidia Mayangsari, Santi Novani

Pages 315-321

[Download PDF](#) [Article preview](#) ✓

Research article *Open access*

Parameter Identification of BLDC Motor Model Via Metaheuristic Optimization Techniques

Danupon Kumpanya, Sattarpoom Thaiparnat, Deacha Puangdownreong
Pages 322-327

[Download PDF](#) Article preview 

Research article *Open access*

Development of Customer Oriented Product Design using Kansei Engineering and Kano Model: Case Study of Ceramic Souvenir

Ishardita Pambudi Tama, Wifqi Azlia, Dewi Hardiningtyas
Pages 328-335

[Download PDF](#) Article preview 

Research article *Open access*

An Application of Association Rule Mining in Total Productive Maintenance Strategy: An Analysis and Modelling in Wooden Door Manufacturing Industry

Taufik Djatna, Imam Muharram Alitu
Pages 336-343

[Download PDF](#) Article preview 

Research article *Open access*

Dynamic-inventory Ship Routing Problem (D-ISRP) Model Considering Port Dwelling time Information

Siti Nurminarsih, Ahmad Rusdiansyah, Nurhadi Siswanto, Anang Zaini Gani
Pages 344-351

[Download PDF](#) Article preview 

Research article *Open access*

Fatigue Evaluation of Fuel Truck Drivers

Yassierli, Manik Mahachandra, Iftikar Z. Sitalaksana
Pages 352-358

[Download PDF](#) Article preview 

Research article *Open access*

Head and Neck Movement: Simulation and Kinematics Analysis

Bernadus Kristyanto, Brillianta Budi Nugraha, Anugrah Kusumo Pamosoaji, Kristanto Agung Nugroho
Pages 359-372

[Download PDF](#) Article preview 

Research article *Open access*

Willingness to Pay for Surabaya Mass Rapid Transit (SMART) Options


Iwan Vanany, Udisubakti Ciptomulyono, Muhammad Khoiri, Dodi Hartanto, Putri N. Imani
Pages 373-382

[Download PDF](#) Article preview 

Research article *Open access*

Risk Management in New Product Development Process for Fashion Industry: Case Study in Hijab Industry


Dyah Santhi Dewi, Bambang Syairudin, Eka Nahdliyatun Nikmah
Pages 383-391

[Download PDF](#) Article preview 

Research article *Open access*

A System Dynamics Approach for Modeling Construction Accidents

Anny Maryani, Sritomo Wignjosoebroto, Sri Gunani Partiw
Pages 392-401

[Download PDF](#) Article preview 

Research article *Open access*

Design of Self-service Technology for Passenger Shipping Transportation Service System in Indonesia

Tri Ramadhan, Dermawan Wibisono, Reza A. Nasution, Santi Novani
Pages 402-411


[Download PDF](#) Article preview 

Research article *Open access*

A Conceptual Complaint Model for Value Co-creation Process

Ratna Hidayati, Santi Novani

Pages 412-418

 [Download PDF](#) Article preview 

Research article *Open access*

Value Co-creation in Agri-chains Network: An Agent-Based Simulation

Yuanita Handayati, Togar M. Simatupang, Tomy Perdana

Pages 419-428

 [Download PDF](#) Article preview 

Research article *Open access*

Berth Allocation Problem Under Uncertainty: A Conceptual Model using Collaborative Approach

Adi Budipriyanto, Budisantoso Wirjodirdjo, Nyoman Pujawan, Saut Gurning

Pages 429-437

 [Download PDF](#) Article preview 

Research article *Open access*

An Analysis and Design of Mobile Business Intelligence System for Productivity Measurement and Evaluation in Tire Curing Production Line

Taufik Djatna, Fajar Munichputranto

Pages 438-444

 [Download PDF](#) Article preview 

Research article *Open access*

Workforce Scheduling Considering Physical and Mental Workload: A Case Study of Domestic Freight Forwarding

Dyah Santhi Dewi, Tyasilia Septiana

Pages 445-453



 [Download PDF](#) Article preview 

Research article *Open access*

Challenges in Implementing Renewable Energy Supply Chain in Service Economy Era

Yudi Fernando, Sofri Yahya

Pages 454-460


 [Download PDF](#) [Article preview](#) 

Research article *Open access*

Design of a Total Productive Maintenance Model for Effective Implementation: Case Study of a Chemical Manufacturing Company

Bupe. G. Mwanza, Charles Mbohwa

Pages 461-470

 [Download PDF](#) [Article preview](#) 

Research article *Open access*

The Effectiveness of In-vehicle Peppermint Fragrance to Maintain Car Driver's Alertness

Manik Mahachandra, Yassierli, Erdo D. Garnaby

Pages 471-477

 [Download PDF](#) [Article preview](#) 

Research article *Open access*

Modeling Pooled Purchasing Strategy in Purchasing Consortium to Optimize Total Purchasing Cost

Sinta Dewi, Imam Baihaqi, Erwin Widodo

Pages 478-486


 [Download PDF](#) [Article preview](#) 

Research article *Open access*

Scheduling Model in Strawberry Harvesting by Considering Product Decay During Storage

Sazli Tutar Risyahadi

Pages 487-495


 [Download PDF](#) [Article preview](#) 

Research article *Open access*

Improving the Work Position of Worker's Based on Quick Exposure Check Method to Reduce the Risk of Work Related Musculoskeletal Disorders

J.R. Ayu Bidiawati, Eva Suryani

Pages 496-503

 [Download PDF](#) Article preview 

Research article *Open access*

Tour and Break Scheduling for Shift Operators in Hard Disk Drive Manufacturer

Chaterine Alvina Prima Hapsari, Deny Ratna Yuniartha, Luddy Indra Purnama

Pages 504-512

 [Download PDF](#) Article preview 

Research article *Open access*

Logistics System Model Development on Supply Chain Management of Tomato Commodities for Structured Market

Sonny Sanjaya, Tomy Perdana

Pages 513-520

 [Download PDF](#) Article preview 

Research article *Open access*

Reverse Engineering Technology in Redesign Process Ceramics: Application for CNN Plate

Paulus Wisnu Anggoro, Baju Bawono, Ivan Sujatmiko

Pages 521-527

 [Download PDF](#) Article preview 

Research article *Open access*

Manufacturing Continuous Improvement Using Lean Six Sigma: An Iron Ores Industry Case Application

Sri Indrawati, Muhammad Ridwansyah

Pages 528-534

 [Download PDF](#) Article preview 

Research article *Open access*

Blood Traceability System for Indonesian Blood Supply Chain

Iwan Vanany, Anny Maryani, Bilqis Amaliah, Ferrizal Rinaldy, Fadel Muhammad

Pages 535-542

 [Download PDF](#) Article preview 

Research article *Open access*

The Design of Batik Stamp tool Scraping Working Table Using Ergonomics Principles

Rino Andias Anugraha, Wiyono Sutan, Ilma Mufidah

Pages 543-551



 [Download PDF](#) Article preview 

Research article *Open access*

Biogeography-based Optimization (BBO) Algorithm for Single Machine Total Weighted Tardiness Problem (SMTWTP)

Budi Santosa, Ade Lia Safitri

Pages 552-557

 [Download PDF](#) Article preview 

Research article *Open access*

A Multi Criteria Decision Analysis for Reinvestment Action Portfolio Selection Problem in an Indonesian Real Estate Company

I. Made Ronyastra, I. Ketut Gunarta, Udisubakti Ciptomulyono

Pages 558-567



 [Download PDF](#) Article preview 

Research article *Open access*

Preparation for Designing Business Strategy of Bamboo Cultivation in Bondowoso

Sri Gunani Partiw, Elly Agustiani, Anny Maryani

Pages 568-575

 [Download PDF](#) Article preview 

ISSN: 2351-9789

Copyright © 2019 Elsevier B.V. All rights reserved

ELSEVIER[About ScienceDirect](#) [Remote access](#) [Shopping cart](#) [Advertise](#) [Contact and support](#)[Terms and conditions](#) [Privacy policy](#)

We use cookies to help provide and enhance our service and tailor content and ads. By continuing you agree to the [use of cookies](#).

Copyright © 2019 Elsevier B.V. or its licensors or contributors. ScienceDirect® is a registered trademark of Elsevier B.V.



Industrial Engineering and Service Science 2015, IESS 2015

An integrated production system model for multi supplier single buyer with non-conforming item and product warranty

Slamet Setio Wigati^{a*}, The Jin Ai^a^a*Department of Industrial Engineering, Universitas Atma Jaya Yogyakarta, Yogyakarta, 55281, Indonesia*

Abstract

This paper develops a multi supplier single buyer integrated production system model. Several suppliers transform raw materials into semi-finished goods or components with constant production rates in order to supply a single buyer. The buyer processes components from the suppliers into finished products with a constant production rate. Non-conforming item and product warranty are also considered in this study. There are non-conforming items in the supplier production lot, in which the number of non-conforming items for each lot is probabilistic and the non-conforming items are reprocessed before they are delivered to the buyer. The result is that a buyer does not bear the cost of non-conforming item. Supplier provides component warranty to the buyer while finished product warranty to the customer is provided by the buyer. Component warranty period from the supplier (W_i) is shorter than finished product warranty period from the buyer (W), which is given and fixed. If a finished product is experiencing a failure in the end customer within the warranty period, a minimal repair will be done. If failure occurs after W_i , the supplier does not bear any warranty cost, but the buyer does, which covers the customer transportation cost and the repair cost. If failure occurs before W_i , the supplier should pay the repair cost and the transportation cost to the buyer while buyer only pays the customer transportation cost. A mathematical model is proposed to determine optimal number of delivery lots in order to minimize the integrated total relevant costs of both buyer and supplier. The cost of the supplier covers the setup cost, holding cost, rework cost, and the product warranty cost, while the buyer cost covers order cost, holding cost and product warranty cost. Approaches to solve the model are also being proposed in this paper, altogether with a numerical example.

© 2015 The Authors. Published by Elsevier B.V. This is an open access article under the CC BY-NC-ND license (<http://creativecommons.org/licenses/by-nc-nd/4.0/>).

Peer review under responsibility of the organizing committee of the Industrial Engineering and Service Science 2015 (IESS 2015)

Keywords: Production System Model; Non-conforming Item; Product Warranty; Integrated Total Cost

* Corresponding author. Tel.: +62-274-487711; fax: +62-274-485223

E-mail address: yayan@mail.uajy.ac.id

1. Introduction

The classic economic order quantity (EOQ) model determines the economic ordering lot size to minimize the sum of the ordering and the material holding costs. The classic economic production quantity (EPQ) model determines the economic manufacturing batch sizes to minimize the sum of the manufacturing setup cost and the finished goods holding cost [1,2]. In traditional inventory management systems, the economic order quantity for a buyer and the economic production quantity for a supplier are managed independently. As a result, the EOQ of buyer may not result in an optimal policy for the supplier and vice versa. To overcome this problem, researchers have studied joint economic lot size (JELS) model where the joint total relevant cost for the supplier as well as the buyer has been optimized. Banerjee proposed an integrated vendor–buyer model where the demand rate of the buyer is constant and the manufacturer's production schedule is to produce the same amount of inventory as ordered each time [3]. Goyal modified Banerjee's paper on the assumption that vendor may possibly produce a lot size that may supply an integer number of orders to the buyer [4]. Kim and Ha also proposed an integrated single supplier single buyer to determine the optimum lot size and optimum delivery frequency to buyer of a production lot size [5]. Some studies discussed the integration of suppliers/vendors and buyers have also been carried out, both for the single supplier/vendor and single buyer [6,7,8,9,10,11] as well as the single vendor multi buyer [12,13].

Some JELS research assume all products to be produced are perfect quality. Although one of the assumptions of several production system models is that items produced are all of perfect quality, it is not common in industrial practice. Recently, researchers have considered manufacturing strategies that deal with imperfect production processes. Rosenblatt and Lee [14] study an Economic Manufacturing Quantity (EMQ) model with imperfect production processes. Hariga and Ben-Daya [15] extend the EMQ model of Rosenblatt and Lee to consider general shift distributions.

Few researchers consider the warranty cost to their JELS research. Products are sold with warranty will require additional costs in case of a claim from a consumer. Yeh et al. [16] consider the warranty cost in their model to determine the optimal production cycle lengths, which minimizes the total cost. In the Yeh's model, the defective product within the warranty period will receive minimal repair. Minimal repair is to fix product into such conditions shortly before it breaks [17]. Wang and Shue [18] investigate the influence of the warranty cost to economical batch sizes.

2. System description

This paper develops a multi supplier single buyer integrated production system model. Several suppliers transform raw materials into semi-finished goods or components with constant production rates in order to supply a single buyer. The buyer processes components from the suppliers into finished products with a constant production rate. The cycle time of arrival component for all suppliers is assumed equal. In other words, goods from each supplier are sent at the same time, just a different amount, depending on the need of each of these components to make a product. The buyer orders products to the respective supplier of D_i units per period in accordance with the use of unit component i to produce one unit product (f_i) and the buyer demand (D), $D_i = f_i D$. If Q is the production lot of buyer, so the delivery lot of supplier i , $Q_i = f_i Q$.

Non-conforming item and product warranty is also considered in this study. There are non-conforming items in the supplier production lot, in which the number of non-conforming items for each lot is probabilistic and the non-conforming items are reprocessed before they are delivered to the buyer resulting in that the buyer does not bear the cost of non-conforming item. Supplier provides component warranty to the buyer, while buyer provides finished product warranty to the customer. Component warranty period from the supplier (W_i) is shorter than finished product warranty period from the buyer (W), which is given and fixed. If a finished product is experiencing a failure in the end customer during warranty period, a minimal repair will be done. If failure occurs after t , the supplier does not bear any warranty cost, but the supplier does, i.e. the customer transportation cost and the repair cost. If failure occurs before t , the supplier should pay the repair cost and the transportation cost to the buyer while buyer only pay the customer transportation cost.

Products from suppliers are repairable and sold to a buyer with Free Failure Warranty t . Each failure product will be repaired with minimal repair, so the condition of the product after fixing the same such as the condition of the

components shortly before the failure occurs. Thus, damage to the product within the warranty period can be assumed to follow the process of the non-homogeneous Poisson process (NHPP) with a failure rate λ .

A mathematical model is proposed to determine optimal number of delivery lots in order to minimize the integrated total relevant costs of both buyer and supplier. The cost of the supplier covers the setup, holding, rework, and the product warranty costs, while the buyer cost covers order, holding and product warranty costs.

This paper develops a multi supplier single buyer integrated production system model considering non-conforming product and product warranty. In the supply chain context, considering integrated supplier and buyer simultaneously is leading to smaller cost. It may increase the competitiveness of the supply chain due to cost effectiveness, i.e. smaller customer price when it is compared to competitors.

3. Model formulation

3.1. Notation and assumptions of the model

Notations

Q_i	Delivery lot from the supplier i in unit
Q	Production lot of the buyer in unit ($Q_i = Q f_i$)
f_i	Number of component i from supplier i to produce 1 unit product of buyer
D_i	Demand component i in unit per period
D	Production rate of the buyer in unit per period ($D_i = f_i D$)
P_i	Production rate of supplier i in unit per period
H_{pi}	Holding cost component i by supplier i in \$/unit/period
H_{bi}	Holding cost component i by the buyer in \$/unit/period
K_i	Buyer Setup cost to ordered component i in \$
C_{si}	Setup cost of supplier i in \$
C_{mi}	Minimal repair cost by supplier i for repaired failure component i before W_i in \$/unit
C_{gi}	Minimal repair cost by buyer for repaired failure component i after W_i in \$/unit
C_{ti}	Transportation cost by the buyer to send the failure product before W_i to the supplier i in \$/unit
W_i	Warranty period for component i from supplier i
W	Warranty period to the customer, $W > W_i$
$r_{1i}(\tau)$	Hazard rate conforming item from supplier i with α_{1i} and β_{1i} parameter.
$r_{2i}(\tau)$	Hazard rate non-conforming item from supplier i with α_{2i} and β_{2i} parameter.
θ_i	The percentage of defect products at supplier i when out of control
TC	Expected Integrated total cost in \$/period

The assumptions used in this study are as follows:

- There were no stock out inventory system supplier – buyer.
- Components are "repairable".
- The capacity of the warehouse, production capacity and capital is not limited.
- Each cost is known and is constant.
- Each product failure occurs always result in warranty claims.
- Product defect percentage is constant

3.2. Mathematical model

TC_p and TC_b represented expected supplier total cost per period and expected buyer total cost per period, the expected integrated total cost per period (TC) is

$$TC = TC_p + TC_b \quad (1)$$

The expected supplier total cost covers setup, holding, rework and warranty costs.

a. Supplier Setup Cost (C_{sp})

Setup required at the beginning of each production cycle while it will start producing a lot size, so that the cost of setup is the multiplication of the number of setups with the setup cost. Supplier setup costs are the sum of all supplier setup charges. This cost can be expressed mathematically as follows:

$$C_{sp} = \sum_{i=1}^n \frac{D_i}{Q_i} C_{s_i} = \frac{D}{Q} \sum_{i=1}^n C_{s_i} \quad (2)$$

b. Supplier Holding Cost (C_{ip})

Holding cost is multiplication of expected product inventory with holding cost per unit per period. Supplier holding costs are the sum of all supplier holding cost. This cost can be expressed mathematically as follows:

$$C_{ip} = \sum_{i=1}^n \frac{D_i Q_i}{2P_i} H_{p_i} = \sum_{i=1}^n \frac{f_i^2 D Q}{2P_i} H_{p_i}$$

$$C_{ip} = D Q \sum_{i=1}^n \frac{f_i^2}{2P_i} H_{p_i} \quad (3)$$

c. Rework Cost (C_{rp})

Number of defect product in one production cycle is

$$N = \begin{cases} 0, & x \geq t \\ \theta P(t-x), & x < t \end{cases} \quad (4)$$

Expected number of defect product in one production cycle is

$$E[N] = \int_0^t \theta P(t-x) f(x) dx \quad (5)$$

Where t is production cycle, $t = Q/P$

If out of control event is exponentially distributed, i.e. $f(x) = \lambda e^{-\lambda x}$, after some algebra we get

$$E[N] = \frac{\theta}{\lambda} \left(P e^{\frac{-\lambda Q}{P}} + \lambda Q - P \right) \quad (6)$$

Expected product defect per period for supplier i is $(D_i/Q_i)E[N_i]$. Hence, the expected rework cost for supplier i is

$$C_{rp_i} = C_{r_i} \frac{D_i}{Q_i} E[N_i] = C_{r_i} \frac{D_i}{Q_i} \frac{\theta_i}{\lambda_i} \left(P_i e^{\frac{-\lambda_i Q_i}{P_i}} + \lambda_i Q_i - P_i \right) \quad (7)$$

Expected rework cost for all suppliers is:

$$C_{rp} = \sum_{i=1}^n C_{r_i} \frac{D_i}{Q_i} E[N_i] = \sum_{i=1}^n C_{r_i} \frac{D_i}{Q_i} \frac{\theta_i}{\lambda_i} \left(P_i e^{\frac{-\lambda_i Q_i}{R_i}} + \lambda_i Q_i - P_i \right) = \frac{D}{Q} \sum_{i=1}^n C_{r_i} \frac{\theta_i}{\lambda_i} \left(P_i e^{\frac{-\lambda_i Q_i}{R_i}} + \lambda_i Q_i - P_i \right) \quad (8)$$

d. Supplier warranty Cost (C_{gp})

Suppliers apply free-minimum repair warranty policy, for all the failure products within the warranty period. By using the assumption that the f product failure both conforming and non-conforming follow nonhomogeneous process with intensity $r(\tau)$, so the expected number of warranty claim for supplier i in warranty period W_i is $\int_0^{W_i} r_{li}(\tau) d\tau$ for conforming product and $\int_0^{W_i} r_{2i}(\tau) d\tau$ for non-conforming product. Expected number of warranty claim for supplier i during W_i is

$$\frac{D_i}{Q_i} \left[E[N_i] \int_0^{W_i} r_{2i}(\tau) d\tau + (Q_i - E[N_i]) \int_0^{W_i} r_{li}(\tau) d\tau \right] = \frac{D}{Q} \left[E[N_i] \int_0^{W_i} r_{2i}(\tau) d\tau + (f_i Q - E[N_i]) \int_0^{W_i} r_{li}(\tau) d\tau \right]$$

If C_{gp} is expected warranty product cost for all supplier during W_i , so

$$C_{gp} = \sum_{i=1}^n C_{gp_i} = \frac{D}{Q} \sum_{i=1}^n C_{m_i} \left[E[N_i] \int_0^{W_i} r_{2i}(\tau) d\tau + (f_i Q - E[N_i]) \int_0^{W_i} r_{li}(\tau) d\tau \right] \quad (9)$$

By summing all the components of the cost of the supplier (C_{sp} , C_{ip} , C_{rp} , C_{gp}), then the expected supplier total cost can be determined.

The expected buyer total cost covers setup, holding, warranty transportation and warranty costs from W_i to W period.

a. Buyer Setup Cost (C_{sb})

$$C_{sb} = \sum_{i=1}^n K_i \frac{D}{Q} \quad (10)$$

b. Buyer Holding Cost (C_{ib})

$$C_{ib} = \sum_{i=1}^n \frac{f_i Q}{2} H b_i \quad (11)$$

c. Warranty Transportation Cost (C_{tb})

If the failure product occurs before W_i , buyer pay the transportation cost to send the failure product to the supplier.

$$C_{tb} = \frac{D}{Q} \sum_{i=1}^n C_{t_i} \left[E[N_i] \int_0^{W_i} r_{2i}(\tau) d\tau + (f_i Q - E[N_i]) \int_0^{W_i} r_{li}(\tau) d\tau \right] \quad (12)$$

d. Buyer Warranty Cost (C_{gb})

Warranty costs incurred by the buyer is the minimal repair cost because of the failure product occurs after W_i . This cost is a multiplication of the minimal repair costs incurred by the buyer with expected number of warranty claims from W_i until W period.

$$Cgb = \frac{D}{Q} \sum_{i=1}^n Cg_i \left[E[N_i] \int_{w_i}^W r_{2i}(\tau) d\tau + (f_i Q - E[N_i]) \int_{w_i}^W r_{1i}(\tau) d\tau \right] \quad (13)$$

By summing all the components of the cost of the buyer, then the expected buyer total cost can be determined.

The expected integrated total cost as a function of decision variable Q is:

$$\begin{aligned} TC = & \frac{D}{Q} \sum_{i=1}^n (Cs_i + K_i) + \frac{Q}{2} \left(\sum_{i=1}^n \frac{f_i^2 DHP_i}{P_i} + f_i Hb_i \right) \\ & + \frac{D}{Q} \left[\sum_{i=1}^n Cm_i \left[E[N_i] \int_0^{w_i} r_{2i}(\tau) d\tau + (f_i Q - E[N_i]) \int_0^{w_i} r_{1i}(\tau) d\tau \right] \right. \\ & + \sum_{i=1}^n Ct_i \left[E[N_i] \int_0^{w_i} r_{2i}(\tau) d\tau + (f_i Q - E[N_i]) \int_0^{w_i} r_{1i}(\tau) d\tau \right] \\ & \left. + \sum_{i=1}^n Cg_i \left[E[N_i] \int_{w_i}^W r_{2i}(\tau) d\tau + (f_i Q - E[N_i]) \int_{w_i}^W r_{1i}(\tau) d\tau \right] \right] \quad (14) \end{aligned}$$

3.3. Model analysis

Model analysis performed to obtain optimal production lot size (Q^*) that minimize the expected integrated total cost. Q^* can be obtained by setting the first derivative of the expected integrated total cost (TC) with respect to Q (dTC/dQ) equal to zero. For this research, the time between failure is assumed following Weibull distribution with parameter α and β .

$$\begin{aligned} \frac{dTC}{dQ} = & -\frac{D}{Q^2} \sum_{i=1}^n (Cs_i + K_i) + \frac{1}{2} f_i \left(\sum_{i=1}^n f_i DHP_i / P_i + HB_i \right) - \\ & \frac{D}{Q^2} \sum_{i=1}^n Cr_i \theta_i / \lambda_i A_i + \frac{D}{Q} \sum_{i=1}^n Cr_i \theta_i / \lambda_i B_i - \\ & \frac{D}{Q^2} \sum_{i=1}^n (Cm_i + Ct_i) \left[\theta_i / \lambda_i A_i w_i^{\beta_{2i}} \alpha_{2i}^{\beta_{2i}} + (f_i Q - \theta_i / \lambda_i A_i) w_i^{\beta_{1i}} \alpha_{1i}^{\beta_{1i}} \right] + \\ & \frac{D}{Q} \sum_{i=1}^n (Cm_i + Ct_i) \left[\theta_i / \lambda_i B_i w_i^{\beta_{2i}} \alpha_{2i}^{\beta_{2i}} + (f_i - \theta_i / \lambda_i B_i) w_i^{\beta_{1i}} \alpha_{1i}^{\beta_{1i}} \right] - \\ & \frac{D}{Q^2} \sum_{i=1}^n Cg_i \left[\theta_i / \lambda_i A_i (w_i^{\beta_{2i}} \alpha_{2i}^{\beta_{2i}} - w_i^{\beta_{2i}} \alpha_{2i}^{\beta_{2i}}) + (f_i Q - \theta_i / \lambda_i A_i) (w_i^{\beta_{1i}} \alpha_{1i}^{\beta_{1i}} - w_i^{\beta_{1i}} \alpha_{1i}^{\beta_{1i}}) \right] + \\ & \frac{D}{Q} \sum_{i=1}^n Cg_i \left[\theta_i / \lambda_i B_i (w_i^{\beta_{2i}} \alpha_{2i}^{\beta_{2i}} - w_i^{\beta_{2i}} \alpha_{2i}^{\beta_{2i}}) + (f_i - \theta_i / \lambda_i B_i) (w_i^{\beta_{1i}} \alpha_{1i}^{\beta_{1i}} - w_i^{\beta_{1i}} \alpha_{1i}^{\beta_{1i}}) \right] \quad (15) \end{aligned}$$

Where

$$A_i = P_i e^{-\lambda_i f_i Q / P_i} + \lambda_i f_i Q - P_i$$

$$B_i = -\lambda_i f_i e^{-\lambda_i f_i Q / P_i} + \lambda_i f_i$$

For $Q \rightarrow 0$, dTC / dQ has the negative value and for $Q \rightarrow \infty$, dTC / dQ has the positive value and $\frac{d^2TC}{dQ^2} > 0$,

which means there is a unique value of Q that minimizes the expected integrated total cost.

4. Numerical example

This section discusses the numerical example for a model that has been developed with number of supplier (n) equal to 2. This step is to illustrate the optimum solutions and to study the behavior of the model that has been made by setting some parameter values. The parameters used can be seen in Table 1.

Table 1. Parameter value for numerical example

Parameter	Unit	value	parameter	Unit	value	parameter	value
D	unit/month	1000	f_1		1	α_{11}	0.1
Cs_1	\$	50	f_2		2	β_{11}	1.1
Cs_2	\$	10	Cm_1	\$/unit	1	α_{21}	0.2
K_1	\$	10	Cm_2	\$/unit	1.5	β_{21}	1.2
K_2	\$	20	Ct_1	\$/unit	0.5	α_{12}	0.1
P_1	unit/month	2000	Ct_2	\$/unit	0.4	β_{12}	1.1
P_2	unit/month	5000	Cg_1	\$/unit	1	α_{22}	0.2
Hp_1	\$/unit/month	0.015	Cg_2	\$/unit	1.5	β_{22}	1.2
Hp_2	\$/unit/month	0.01	Cr_1	\$/unit	0.1	θ_1	0.2
Hb_1	\$/unit	0.02	Cr_2	\$/unit	0.15	θ_2	0.3
Hb_2	\$/unit	0.015	W_1	Month	6	λ_1	0.1
W	Month	12	W_2	Month	6	λ_2	0.06

Optimum solution for the example (Q^*) is 1208.16 unit, that means optimum production lot for buyer is 1208 unit and optimum delivery lot for supplier i is f_i times 1208. The second derivative of TC with respect to Q is $0.101457851 \cdot 10^{-3} > 0$, that means the expected integrated total cost is minimum.

Figure 1 shows the relationship between TC and Q with parameter values listed in Table 1. Figure 1 also shows that there is a unique Q that minimize the expected integrated total cost.

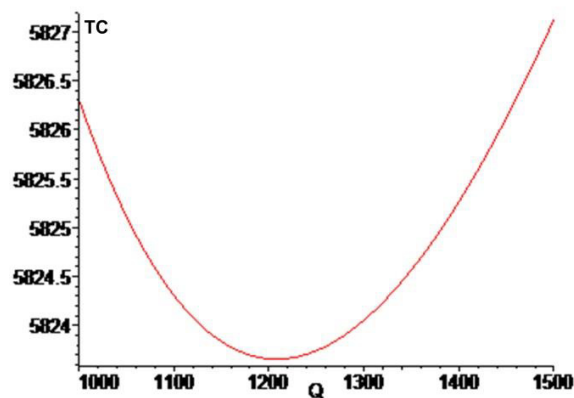


Fig. 1. TC versus Q graph

Table 2 presents the result of Q^* optimal whenever the parameter D , Cs_1 , Cs_2 , K_1 , and K_2 are changed. The results show that Q^* optimal is bigger whenever the values of D , Cs_1 , Cs_2 , K_1 , and K_2 are bigger.

Table 2. Response of the change of D , Cs_1 , Cs_2 , K_1 , and K_2 to the optimal Q^*

D	Q^*	Cs_1	Q^*	Cs_2	Q^*	K_1	Q^*	K_2	Q^*
1000	1208.16	50	1208.16	10	1208.16	10	1208.16	20	1208.16
1100	1231.21	60	1273.93	20	1273.93	20	1273.93	30	1273.93
1200	1251.46	70	1336.52	30	1336.52	30	1336.52	40	1336.52
1300	1269.41	80	1396.37	40	1396.37	40	1396.37	50	1396.37
1400	1285.43	90	1453.80	50	1453.80	50	1453.80	60	1453.80
1500	1299.82	100	1509.09	60	1509.09	60	1509.09	70	1509.09

Meanwhile, Table 3 presents the result of Q^* optimal whenever the holding cost parameter Hp_1 , Hp_2 , Hb_1 , and Hb_2 are changed. The results show that Q^* optimal is decreasing whenever the holding costs are increasing.

Table 3. Response of the holding costs variation to the optimal Q^*

Hp_1	Q^*	Hp_2	Q^*	Hb_1	Q^*	Hb_2	Q^*
0.015	1208.16	0.01	1208.16	0.02	1208.16	0.015	1208.16
0.2	1196.03	0.015	1188.92	0.025	1184.25	0.2	1161.72
0.025	1184.25	0.02	1170.58	0.03	1161.72	0.025	1120.27
0.03	1172.82	0.025	1153.06	0.035	1140.43	0.03	1082.99
0.035	1161.72	0.03	1136.31	0.04	1120.27	0.035	1049.21
0.4	1150.93	0.035	1120.27	0.045	1101.16	0.4	1018.41

5. Conclusion

This research has developed a mathematical model to determine the integrated optimal production lot size between the supplier and the buyer. Optimum production lot size and optimum delivery lot size can be obtained to minimize expectations for the combined supply chain costs. This model can coordinate between suppliers and buyers. This research was conducted with the assumption that the production lot size is equal to delivery lot size. For the next research, it will be necessary to consider multi delivery for single lot production model.

References

- [1] A.C. Hax, D. Candea, Production and Inventory Management, Prentice-Hall, New Jersey, 1984.
- [2] E.A. Silver, R. Peterson, Decision System for Inventory Management and Production Planning, John Wiley, New York, 1985.
- [3] A. Banerjee, Decision Sciences 17.3, 1986, 292–311.
- [4] S.K. Goyal, European Journal of Operational Research 82.1, 1995, 209–210.
- [5] S.L. Kim, D. Ha, International Journal of Production Economics 86.1, 2003, 1–10.
- [6] D.Y. Golhar, B.R. Sarker, International Journal of Production Research 30.5, 1992, 961–972.
- [7] A.M.M. Jamal, B.R. Sarker, International Journal of Production Economics 32.2, 1993, 255–260.
- [8] L.Y. Ouyang, K.S. Wu, C.H. Ho, International Journal of Production Economics 108.1, 2007, 349–358.
- [9] Y.J. Lin, Computers & Industrial Engineering 56.4, 2009, 1597–1606.
- [10] C.K. Huang, D.M. Tsai, J.C. Wu, K.J. Chung, European Journal of Operational Research 202.2, 2010, 473–478.
- [11] M.S. Sajadieh, A. Thorstenson, M.R.A. Jokar, Transportation Research Part E: Logistics and Transportation Review 46.6, 2010, 963–974.
- [12] Y.Y. Woo, S.L. Hsu, S. Wu, International Journal of Production Economics 73.3, 2001, 203–215.
- [13] B. Abdul-Jalbar, J.M. Gutierrez, J. Sicilia, International Journal of Production Economics 108.1, 2007, 246–258.
- [14] M.J. Rosenblatt, H.L. Lee, IIE Transactions 18.1, 1986, 48–55.
- [15] M. Ben-Daya, A. Rahim, Production Planning & Control 10. 2, 1999, 118–126.
- [16] R.H. Yeh, W.T. Ho, S.T. Tseng, European Journal of Operational Research 120.3, 2000, 575–582.
- [17] R.E. Barlow, F. Proschan, Mathematical Theory of Reliability, John Wiley, New York, 1965.
- [18] C.H. Wang, S.H. Sheu, Production Planning and Control 12.6, 2001, 621–628.